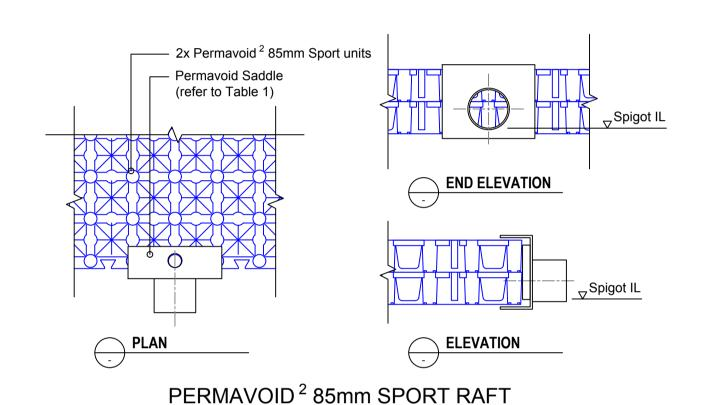
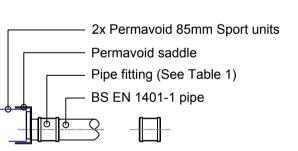


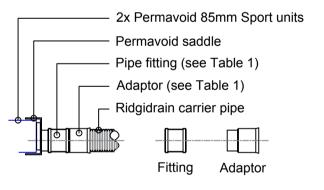
PERMAVOID 2 85mm SPORT RAFT TYPICAL OUTFALL OPTION - PERMAVOID FLOW CONTROL CHAMBER



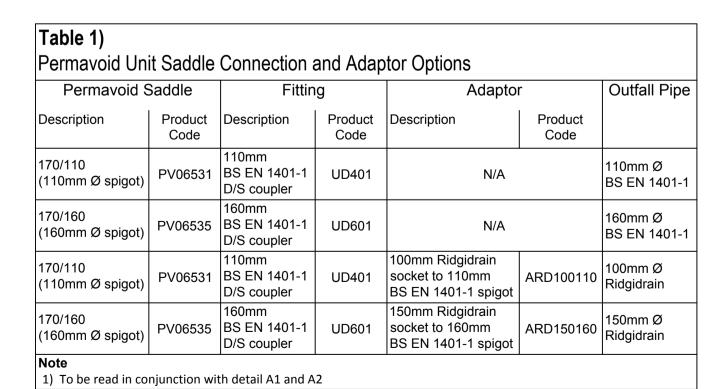


S1 SADDLE CONNECTION
Scale 1:10

Fitting PERMAVOID 85mm SPORT UNIT



PERMAVOID 85mm SPORT UNIT SADDLE CONNECTION A2 RIDGIDRAIN PIPE
Scale 1:20



1 .	To be read in conjunction with architect's / engineer's / sports pitch consultant's specification.
2.	Typical installation details shown. A site specific assessment of the proposed pitch construction should be undertaken by suitably qualified personel, considering the underlying ground conditions and overall site drainage plan. Contact Polypipe Civils' technical office for further information.
3.	All dimensions in millimetres, unless otherwise stated.
4.	All dimensions are nominal and may vary within manufacturing or construction tolerances.
5.	All site temporary and enabling works by others.
6.	Polypipe products to be installed in accordance with Polypipe Civils recommendations, giving due consideration to the requirements of the approving organisation(s) and the ultimate owner of the

NOTES

7. This drawing is intended for guidance only. All proposed installations should be assessed in the context of the site and expected operational conditions, in addition to the overall site drainage scheme, prior to commencement of final design or construction

8. All construction activities shall be executed by competent personnel, in accordance with all relevant legislation, regulations, standards or codes of practice.

AMENDMENT

DATE

Polypipe POLYPIPE PERMAVOID SPORTS SYSTEM FOR INFORMATION 1 of 1 Polypipe Civils North Road, Loughborough PERMAVOID² 85mm SPORT RAFT NTS 01/03/2019 Leicestershire, LE11 1LE Tel: 01509 615100 Fax: 01509 615215 TYPICAL CONSTRUCTION DETAILS IG-PVS-SD-RAFT-101

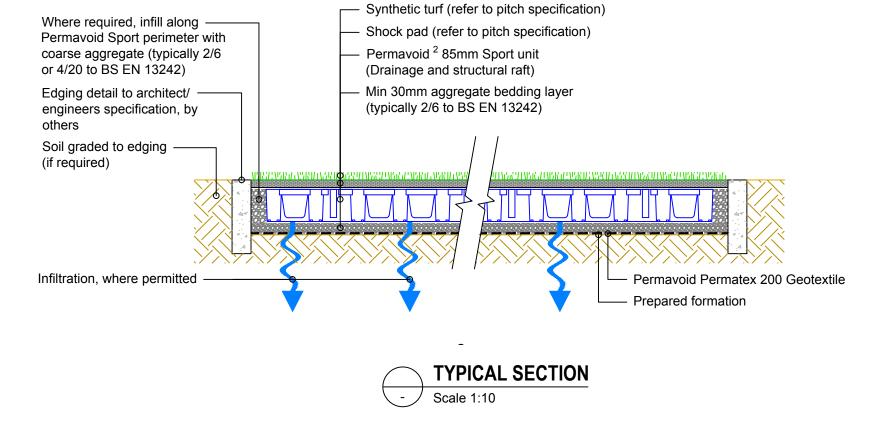
All information in this document is of an illustrative nature and is supplied by Polypipe Civils without charge. Polypipe may modify and change the information, products and specifications from time to time for a variety of reasons, without prior notice. Updates will not be issued automatically. This information is not intended to have any legal effect, whether by way of advice, representation or warranty (express or implied). We accept no liability whatsoever (to the extent permitted by law), if you place any reliance on this document you must do so at your own risk. The information within this document should not be solely relied upon to determine the suitability or installation requirements of our products for a proposed application and expected site conditions; expert advice should be sought in this respect. Copyright © 2019 Polypipe. All rights reserved. 'Polypipe logo' is a registered trademark of Polypipe. All Polypipe products are protected by Design Right under CDPA 1988.

PERMAVOID SPORT

Scale 1:20

TYPICAL UNIT INSTALLATION

500mm Ø PERMAFILTER FLOW CONTROL



NOTES

- 1. To be read in conjunction with architect's / engineer's / sports pitch consultant's specification.
- Typical installation details shown. A site specific assessment of the
 proposed pitch construction should be undertaken by suitably
 qualified personel, considering the underlying ground conditions and
 overall site drainage plan. Contact Polypipe Civils' technical office for
 further information.
- 3. All dimensions in millimetres, unless otherwise stated.
- All dimensions are nominal and may vary within manufacturing or construction tolerances.
- 5. All site temporary and enabling works by others.
- 6. Polypipe products to be installed in accordance with Polypipe Civils recommendations, giving due consideration to the requirements of the approving organisation(s) and the ultimate owner of the installation.
- 7. This drawing is intended for guidance only. All proposed installations should be assessed in the context of the site and expected operational conditions, in addition to the overall site drainage scheme, prior to commencement of final design or construction activities.
- All construction activities shall be executed by competent personnel, in accordance with all relevant legislation, regulations, standards or codes of practice.

REV AMENDMENT DATE

Polypipe Polypipe Polypipe Civils

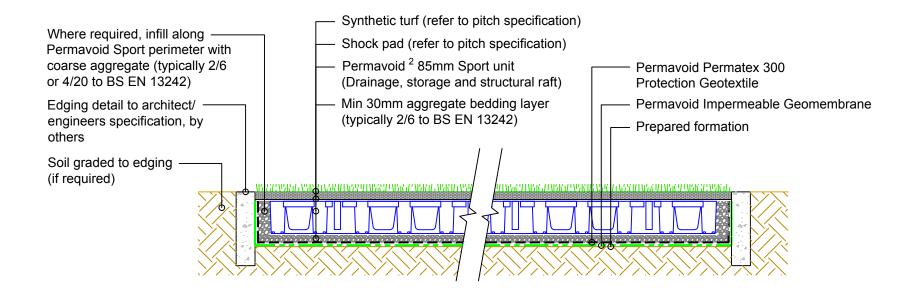
North Road, Loughborough Leicestershire, LE11 1LE Tel: 01509 615100 Fax: 01509 615215 www.polypipe.com/civils POLYPIPE PERMAVOID SPORTS SYSTEM
TYPICAL CONSTRUCTION DETAIL

DRAWING TITLE

PERMAVOID ² 85mm SPORT RAFT SYNTHETIC TURF WITH INFILTRATION

All information in this document is of an illustrative nature and is supplied by Polypipe Civils without charge. Polypipe may modify and change the information, products and specifications from time to time for a variety of reasons, without prior notice. Updates will not be issued automatically. This information is not intended to have any legal effect, whether by way of advice, representation or warranty (express or implied). We accept no liability whatsoever (to the extent permitted by law), if you place any reliance on this document you must do so at your own risk. The information within this document should not be solely relied upon to determine the suitability or installation requirements of our products for a proposed application and expected site conditions; expert advice should be sought in this respect.

Copyright © 2019 Polypipe. All rights reserved. 'Polypipe logo' is a registered trademark of Polypipe. All Polypipe products are protected by Design Right under CDPA 1988.





NOTES

- 1. To be read in conjunction with architect's / engineer's / sports pitch consultant's specification.
- Typical installation details shown. A site specific assessment of the
 proposed pitch construction should be undertaken by suitably
 qualified personel, considering the underlying ground conditions and
 overall site drainage plan. Contact Polypipe Civils' technical office for
 further information.
- 3. All dimensions in millimetres, unless otherwise stated.
- All dimensions are nominal and may vary within manufacturing or construction tolerances.
- 5. All site temporary and enabling works by others.
- Polypipe products to be installed in accordance with Polypipe Civils recommendations, giving due consideration to the requirements of the approving organisation(s) and the ultimate owner of the installation.
- 7. This drawing is intended for guidance only. All proposed installations should be assessed in the context of the site and expected operational conditions, in addition to the overall site drainage scheme, prior to commencement of final design or construction activities.
- All construction activities shall be executed by competent personnel, in accordance with all relevant legislation, regulations, standards or codes of practice.

REV AMENDMENT DATE

Polypipe Polypipe
Polypipe Civils
North Road, Loughborough

North Road, Loughborough Leicestershire, LE11 1LE Tel: 01509 615100 Fax: 01509 615215 www.polypipe.com/civils POLYPIPE PERMAVOID SPORTS SYSTEM
TYPICAL CONSTRUCTION DETAIL

DRAWING TITLE

PERMAVOID ² 85mm SPORT RAFT SYNTHETIC TURF WITH ATTENUATION STORAGE

FOR INFORMATION

SHEET SIZE SHEET NO. DRAWN BY
A3 1 of 1 SH

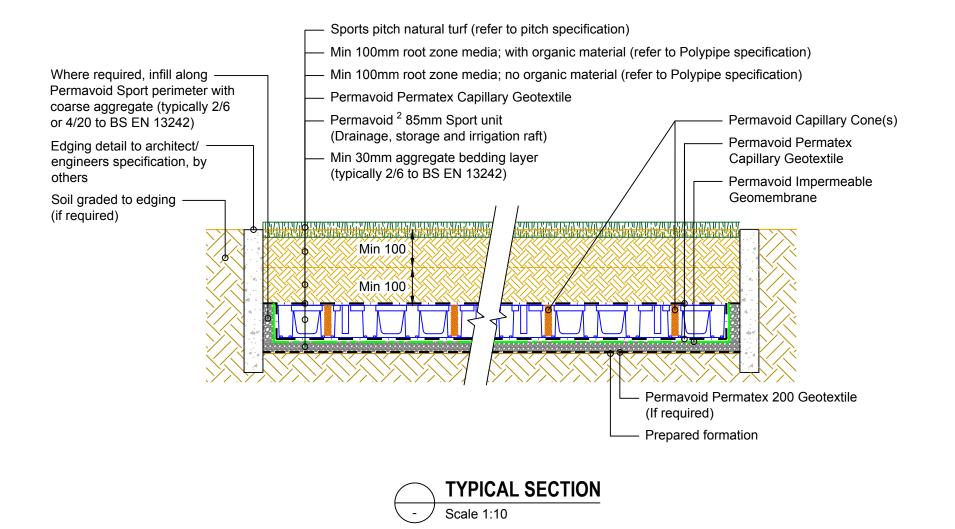
SCALE AS Shown 01/03/2019

DRAWING NO. REV.

IG-PVS-SD-A-85R-R-ST

All information in this document is of an illustrative nature and is supplied by Polypipe Civils without charge. Polypipe may modify and change the information, products and specifications from time to time for a variety of reasons, without prior notice. Updates will not be issued automatically. This information is not intended to have any legal effect, whether by way of advice, representation or warranty (express or implied). We accept no liability whatsoever (to the extent permitted by law), if you place any reliance on this document you must do so at your own risk. The information within this document should not be solely relied upon to determine the suitability or installation requirements of our products for a proposed application and expected site conditions; expert advice should be sought in this respect.

Copyright © 2019 Polypipe. All rights reserved. "Polypipe logo' is a registered trademark of Polypipe. All Polypipe products are protected by Design Right under CDPA 1988.



NOTES

- 1. To be read in conjunction with architect's / engineer's / sports pitch consultant's specification.
- Typical installation details shown. A site specific assessment of the
 proposed pitch construction should be undertaken by suitably
 qualified personel, considering the underlying ground conditions and
 overall site drainage plan. Contact Polypipe Civils' technical office for
 further information.
- 3. All dimensions in millimetres, unless otherwise stated.
- All dimensions are nominal and may vary within manufacturing or construction tolerances.
- 5. All site temporary and enabling works by others.
- 6. Polypipe products to be installed in accordance with Polypipe Civils recommendations, giving due consideration to the requirements of the approving organisation(s) and the ultimate owner of the installation.
- 7. This drawing is intended for guidance only. All proposed installations should be assessed in the context of the site and expected operational conditions, in addition to the overall site drainage scheme, prior to commencement of final design or construction activities.
- All construction activities shall be executed by competent personnel, in accordance with all relevant legislation, regulations, standards or codes of practice.

REV AMENDMENT DATE

Polypipe Civils

North Road, Loughborough

North Road, Loughborough Leicestershire, LE11 1LE Tel: 01509 615100 Fax: 01509 615215 www.polypipe.com/civils POLYPIPE PERMAVOID SPORTS SYSTEM TYPICAL CONSTRUCTION DETAIL

DRAWING TITLE

PERMAVOID ² 85mm SPORT RAFT NATURAL TURF WITH PASSIVE IRRIGATION

All information in this document is of an illustrative nature and is supplied by Polypipe Civils without charge. Polypipe may modify and change the information, products and specifications from time to time for a variety of reasons, without prior notice. Updates will not be issued automatically. This information is not intended to have any legal effect, whether by way of advice, representation or warranty (express or implied). We accept no liability whatsoever (to the extent permitted by law), if you place any reliance on this document you must do so at your own risk. The information within this document should not be solely relied upon to determine the suitability or installation requirements of our products for a proposed application and expected site conditions; expert advice should be sought in this respect.

Copyright © 2019 Polypipe. All rights reserved. 'Polypipe logo' is a registered trademark of Polypipe. All Polypipe products are protected by Design Right under CDPA 1988.